

Pea-crab (*Pinnotheres* sp.) as commensal inside the shells of edible wedge clams and their predators along southwest coast of India

S. Y. Tenjing

Department of Biosciences, Mangalore University, Mangalagangothri 574 199, Karnataka, India.

*Correspondence e-mail: yambemtenjing@gmail.com

Received: 07 Aug 2016, Accepted: 10 June 2017, Published: 30 July 2017

Original Article

Abstract

Pea-crab (*Pinnotheres* sp.) is a commensal organism found inside the shells of wedge clams, *Donax* sp. and *D. faba* at Panambur beach along Karnataka coast of India whereas pea-crab was not found in either *D. faba* and *D. scortum* in Padukere beach. At Panambur beach, the pea-crabs in *Donax* sp. and *D. faba* were found when the size was greater than 10 mm. The presence of pea crabs inside the shells of wedge clams was greater during monsoon seasons which in general is the breeding period of marine organisms. The number of pea-crab fluctuated between different seasons. Predation by the crab (*Ocypode ceratophthalmus*), birds (*Calidrius minuta, Corvus splendens, Tringa terek* and *Charadrius mongolus*) and humans on *Donax* spp. occurred during the study period.

Keywords: Pea-crab, wedge clam, commensal, predators, Karnataka

Introduction

The genus *Donax* inhabits dynamic environments, i.e., high energy beaches of temperate and tropical coastal regions (Ansell, 1983). Donacids are wedge-shaped, which is likely to be an adaptation for migrating between tide levels and for rapid burrowing (Stanley, 1970). Several species of *Donax* have distribution range extending from east to west coasts of India. The filter-feeding wedge clams, *Donax* (Bivalvia: Donacidae) species are dominant macrofaunal species on shallow bottoms (from 0 to 20 cm depth) along Karnataka coast (Singh, 2013). They inhabit high-energy environments with strong wave action and with numerous suspended particles. Along the southeast coast of India, wedge clams are commercially important (Dharmaraj *et al.*, 2005).

Trematode larvae are one of the most important parasites in clams of the family Donacidae (Lauckner, 1983), although few species have been studied in detail (Ansell, 1983). Many of the trematode parasites found in the genus *Donax* occur in the visceral mass causing castration of infected bivalves (Pelseneer, 1896; Loesch, 1955; Wade, 1967). In the study of *Donax trunculus* infected by *Bacciger bacciger*, the visceral mass and the foot are completely filled with sporocysts, which causes

complete castration in heavily infected individuals (Ramadan and Ahmad, 2010). They can infect the liver and all the visceral mass in heavy infections, with individuals assuming a flaccid consistency (Palombi, 1934). The gonad is the first organ to be infected and may be destroyed completely. In recent study, *B. bacciger* infections can cause other negative effects, i.e., suggesting death of parasitized hosts (de Montaudouin *et al.*, 2014). In a case, the connection between the severe mortalities of Dutch cultured mussels in the autumn and the simultaneous high numbers of *Mytilicola intestinalis* was observed by Korringa (1950). Later it was realized that this was the causative agent of mass-mortalities of mussels in Holland and Germany (Meyer and Mann, 1950).

Based on earlier research on bivalves, predation is often considered to be the most important cause of mortality (Nakaoka, 1996; der Veer et al., 1998), but, the predation is not always lethal. Palombi (1934) suggested that during the gonadal maturation period there was an increase in mortality, because, instead of burrowing, infected clams frequently lie exposed to predators on the surface of the sediment. Apart from this, predation of Donax species occurs when the loss of siphons occures by nipping and cropping predators, mainly crustaceans (Leber, 1982a, b; De Vlas, 1985; Salas et al., 2001), birds (Ansell et al., 1999) and fish (Trevallion et al., 1970; Ansell, 1983, 1992). Ansell et al. (1999) have reported that only flatfishes are foot-nipping predators. On the other hand, Salas et al. (2001) found that crustaceans like Liocarcinus vernalis and Portumnus latipes are also foot-nipping predators and these species are the main predators of the clams. Ansell (1992) observed tissue remains of Donax vittatus from Scottish beaches content in the stomachs of the portunid crabs, L. holsatus and Carcinus maenas. However, Silas and Alagarswami (1965) reported that a few species of the genus *Pinnotheres* are known to be definite parasites of some bivalves, while the great majority of the pea-crabs may be classed as obligate commensals and live in bivalve molluscs, echinoderms and ascidians. Smith (1975) reported that colour polymorphism provides crypsis for juvenile donacids (Donax faba) and in adults provides visual predators (Ocypode) with intraspecific choice as an alternative to interspecific options. Lastly, he concluded that polymorphism in colour is especially important in tidal migrant species which are particularly vulnerable to visual predation during migration. In this case, for *D. variabilis*, Moment (1962) suggested that polymorphism in colour is important in preventing predators (birds) forming searching images (Tinbergen, 1960). Studies on parasites/commensals and predation for the wedge clams which may or may not affect the health of donacid populations have not been carried out in India till now. The present study is concerned with the pea-crab, Pinnotheres species and to discover whether

this animal is parasite/commensal or not inside the shells of wedge clams, *Donax faba* and *D. scortum* along Karnataka coast of southwest coast of India.

Material and methods

Panambur (12°56'18.02"N; 74°48'14.37"E) located in Dakshina Kannada district and Padukere (13°20'51.80"N; 74°41'30.92"E) in Udupi district of Karnataka were selected for the study (Fig. 1). Collection of *Donax* sp. was made from March 2008 to February 2009 and *D. faba* from April 2009 to March 2010. Live specimens were collected at monthly intervals. The coastal Karnataka region is characterized by three distinct seasons, pre-monsoon (February-May), south west monsoon (June-September) and post-monsoon (October-January).

All *Donax* species lie buried in sand in the surf zones. Majority of *D. scortum* population was found along the mid intertidal zone at Padukere. Specifically, D. scortum was more abundant on the flatter portions in Padukere beach where the wave wash is more uniform, thus providing better conditions for filter-feeding. Donax species were collected with the help of a shovel and sieve (0.5 mm). A total of 3,499 individuals of Donax sp. and 1,416 of *D. faba* from Panambur beach were collected, whereas a total of 2,367 D. scortum and 1,404 of D. faba specimens were collected from Padukere beach, and brought to laboratory for further analysis. In the laboratory, the clams were subjected to morphometric analysis with the help of Vernier calipers. Shell length (maximum anterio-posterior distance) was measured (FAO, 1998). The meat of the wedge clams was removed with the help of a stainless steel knife. The meat was transferred into a petri dish without losing the mantle fluid. With the help of a needle and forceps the flesh was checked for live peacrabs. Consequently, mantle, mantle fluid, ctenidia, gonad, gut, muscle, hepatopancreas etc., were examined separately for the presence of commensals/associates/parasites under different

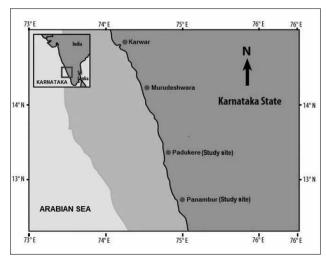


Fig. 1. Location of study areas along Karnataka coast, India

magnifications of stereo zoom microscope. Later the pea-crabs found inside the shells were counted (Fig. 2). The pea-crabs found from the clams were preserved in 10% formalin, during the study period, predators of *Donax* species was also examined carefully in both the selected beaches. Identification of crabs and birds was conducted with the handbooks of Sethuramalingam and Khan (1991), and Sathiyaselem and Rao (2014) respectively. The data on biological variables (clams) were subjected to cluster analysis (CA) using SPSS software (ver. 16.0) to understand the relationship between the months with reference to clams.




Fig. 2. Pea-crab (*Pinnotheres* sp.) found inside the shells of *Donax* sp. and *D. faba*

Results

In the present study, it was difficult to make any observations on the sexuality of the clams in relation to the infestation by Pinnotheres sp. After the removal of the crabs from the donacids no damage was found in the smooth parts of the clams under the stereo microscope. From Table 1, it is shown that Pinnotheres sp. was found inside the shells of Donax faba collected from Panambur beach, whereas it was not found in *D. faba* in Padukere beach throughout the study period. Though *D. scortum* is very large in size, no pea-crabs were found during the study. In case of *Donax* sp. collected from Panambur beach, pea-crabs were found in all months except September, December and February (Table 1). Crabs were most abundant in June (36), with the lowest numbers in July (2), October (2) and January (2). In one case, two pea-crabs were found inside one wedge clam (*Donax* sp.). At Panambur, in D. faba, the maximum number of crabs was found in June (3) and the minimum number was (1) in February.

The size ranges of donacids with mean and standar deviation collected from both the sites are given in Table 2 and 3 for each species. In Panambur beach, the pea-crabs in *Donax* sp.

Table 1. Pea-crab found inside the body of clams in Panambur and Padukere beaches during the study period

uunng the s							
Panambu	r beach			Padukere beach			
<i>Donax</i> sp.		Donax fab	na –	Donax scortum		Donax fab	а
Month	No. of crabs						
Mar 08	3	Apr 09	-	Feb 09	-	May 09	-
Apr	3	May	-	Mar	-	Jun	-
May	9	Jun	-	Apr	-	Jul	-
Jun	36	Jul	3	May	-	Aug	-
Jul	2	Aug	-	Jun	-	Sep	-
Aug	8	Sep	-	Jul	-	Oct	-
Sep	-	Oct	2	Aug	-	Nov	-
Oct	2	Nov	-	Sep	-	Dec	-
Nov	3	Dec	-	Oct	-	Jan 10	-
Dec	-	Jan 10	-	Nov	-	Feb	-
Jan 09	2	Feb	1	Dec	-	Mar	-
Feb	-	Mar 08	-	Jan 10	-	Apr	-
Total no. of crabs	68	Total no. of crabs	6	Total no. of crabs	-	Total no. of crabs	-
Total no. of clams	3499		1416		2367		1404

Table 2. Shell size studied to count the number of pea-crab from Panambur beach

Donax sp.			Donax faba			
Length (mm)		Month		Length (mm)		
Min	Max	$Mean \pm SD$		Min	Max	Mean±SD
6.8	23.3	18.68-3.35	Apr 09	13.2	24.3	19.1-2.06
6.3	23.8	18.20-3.19	May	8.5	23.3	18.5-1.91
4.7	22.7	17.66-4.06	Jun	4.4	25.0	16.5-5.39
10.2	23.8	20.09-2.06	Jul	15.0	23.8	19.4-1.99
15.0	23.8	19.72-1.73	Aug	11.7	23.0	20.3-1.91
4.9	23.9	18.31-4.18	Sep	6.8	23.0	18.5-3.74
3.8	23.6	19.03-4.27	0ct	7.2	23.8	17.6-5.07
5.8	22.8	13.97-5.46	Nov	7.8	23.7	14.5-5.63
4.3	24.3	16.01-7.02	Dec	11.4	25.5	20.5-2.77
4.8	24.4	13.42-5.18	Jan 10	9.2	24.9	21.7-2.50
4.4	23.5	13.14-4.64	Feb	5.8	24.6	17.8-5.04
5.0	24.2	15.32-4.10	Mar 08	9.4	25.4	22.3-2.03
	Min 6.8 6.3 4.7 10.2 15.0 4.9 3.8 5.8 4.3 4.8 4.4	Length Min Max 6.8 23.3 6.3 23.8 4.7 22.7 10.2 23.8 15.0 23.8 4.9 23.9 3.8 23.6 5.8 22.8 4.3 24.3 4.8 24.4	Length mm) Min Max Mean±SD 6.8 23.3 18.68-3.35 6.3 23.8 18.20-3.19 4.7 22.7 17.66-4.06 10.2 23.8 20.09-2.06 15.0 23.8 19.72-1.73 4.9 23.9 18.31-4.18 3.8 23.6 19.03-4.27 5.8 22.8 13.97-5.46 4.3 24.3 16.01-7.02 4.8 24.4 13.42-5.18 4.4 23.5 13.14-4.64	Length (mm) Month Min Max Mean±SD 6.8 23.3 18.68-3.35 Apr 09 6.3 23.8 18.20-3.19 May 4.7 22.7 17.66-4.06 Jun 10.2 23.8 20.09-2.06 Jul 15.0 23.8 19.72-1.73 Aug 4.9 23.9 18.31-4.18 Sep 3.8 23.6 19.03-4.27 Oct 5.8 22.8 13.97-5.46 Nov 4.3 24.3 16.01-7.02 Dec 4.8 24.4 13.42-5.18 Jan 10 4.4 23.5 13.14-4.64 Feb	Length (mm) Month Min Max Mean±SD Min 6.8 23.3 18.68-3.35 Apr 09 13.2 6.3 23.8 18.20-3.19 May 8.5 4.7 22.7 17.66-4.06 Jun 4.4 10.2 23.8 20.09-2.06 Jul 15.0 15.0 23.8 19.72-1.73 Aug 11.7 4.9 23.9 18.31-4.18 Sep 6.8 3.8 23.6 19.03-4.27 Oct 7.2 5.8 22.8 13.97-5.46 Nov 7.8 4.3 24.3 16.01-7.02 Dec 11.4 4.8 24.4 13.42-5.18 Jan 10 9.2 4.4 23.5 13.14-4.64 Feb 5.8	Length (mm) Month Length Min Max Mean±SD Min Max 6.8 23.3 18.68-3.35 Apr 09 13.2 24.3 6.3 23.8 18.20-3.19 May 8.5 23.3 4.7 22.7 17.66-4.06 Jun 4.4 25.0 10.2 23.8 20.09-2.06 Jul 15.0 23.8 15.0 23.8 19.72-1.73 Aug 11.7 23.0 4.9 23.9 18.31-4.18 Sep 6.8 23.0 3.8 23.6 19.03-4.27 Oct 7.2 23.8 5.8 22.8 13.97-5.46 Nov 7.8 23.7 4.3 24.4 13.42-5.18 Jan 10 9.2 24.9 4.4 23.5 13.14-4.64 Feb 5.8 24.6

and *D. faba* were found when the size was greater than 10 mm. *Donax* sp. and *D. faba* sizes ranged from 3.8 (September 2008) to 24.4 mm (December 2008) and 4.4 (June 2009) to 25.5 mm (December 2009) respectively at Panambur. In case of Padukere, *D. scortum* and *D. faba*, the sizes varied from 11.8 (February 2009) to 69.8 mm (April 2009) and 4.8 (March 2010) to 25.8 mm (October 2009) respectively. All crabs found were alive with no occurrence of dead crabs in the opened shells.

The hierarchical cluster analysis (CA) using SPSS software was carried out to uncover the relationship between the months in which the pea-crabs were found in *Donax* sp. collected in Panambur beach (Fig. 3). Due to the low abundance of *D. faba* collected from Panambur beach CA was not performed. Similarly, the CA was also not performed for *D. scortum* and *D. faba* collected from Padukere beach since no pea-crabs were found. The hierarchical cluster analysis showed four major groups (Cluster 1, 2, 3 and 4). Cluster 1 (or Group) consists of February, October and December. Cluster 2 consists of January, March, April, July, October and November. Cluster 3 includes two months (May and August), whereas Cluster 4 consists of only June separately. Cluster 4 is because of maximum density of clams reported in the present study during monsoon season.

At the study areas, it was observed that *Donax* species were predated by crabs (*Ocypode ceratophthalmus*) and birds (*Calidrius minuta, Corvus splendens, Tringa terek* and *Charadrius mongolus*). Due to their large size, *Donax scortum* meat was consumed by fishermen as culinary food. In one case, meats of all *Donax* species were used as fish bait. Fishermen also used the donacids in poultry farms. Large sized *D. scortum* were very strong, thick and heavy when they were mature, capable of closing their shells tightly so that the shells could not be opened easily to take out meat by predators.

Ocypode ceratophthalmus, Calidrius minuta, Corvus splendens, Tringa terek and Charadrius mongolus mainly fed on wedge clams, Donax sp. (found in Panambur) and D. faba (found in Panambur and Padukere) mainly except D. scortum. The above predators were very common at the study areas, feeding on D. scortum juveniles. Marks were observed on clam beds, which were left over after the predators picked up Donax, mostly by birds during ebb tide. An interesting observation in the field was that freshly opened shells were laid down widely in the beds indicating that some predators may have

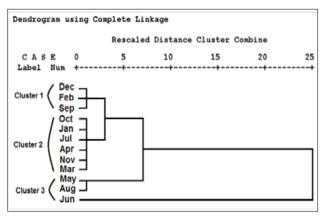


Fig. 3. Pea-crab (*Pinnotheres* sp.) found inside the shells of *Donax* sp. and *D. faba*

eaten only meat by removing/sorting out the shells. On the other hand, birds usually swallowed the whole body of the clams. Crab like *O. ceratophthalmus* picked up *Donax* species, cracked it open with its larger chela at both the beaches and then ate the flesh.

Discussion

Donax species is known to get infested by a variety of parasites, including a species of *Rickettsia* (Comps and Raimbault, 1978). Most of *Pinnotheres* species are shallow water inhabitants found in bivalves, holothurians and ascidians (Silas and Alagarswami, 1965). A perusal of literature showed that similar damages to the soft parts of bivalves are known to be caused by some species of *Pinnotheres* (Orton, 1921; Strauber, 1945; Sandoz and Hopkins, 1947; Berner, 1952). Johnson (1968) sought to associate the occasional mass mortalities of certain *Donax* species with parasitic infestations. A few donacids which were examined were seen to show no traces of damage and it can be presumed that this may have been on account of disinfestation of the clam. In contrast, Silas and Alagarswami (1965) stated that when they opened the clam, Meretrix casta, some damages were observed in the meat of this species, which were not likely to have been caused by pea-crabs. In recent report, a very low infestation rate with Pinnotherus sp. and gregarine spores were recorded in other bivalve species, Perna viridis from Kerala coast (Prema et al., 2009). Infestation of pea-crabs was not found in Donax sp.and D. faba from the same sandy beach. The presence of pea-crabs inside the shells of wedge clams was high during monsoon seasons (Table 1), perhaps due to the breeding period of marine organisms. The pea-crabs were totally absent inside the shells of D. faba and D. scortum at Padukere. It is possible that their occurrence depends on habitat and environmental factors.

Table 3. Shell size studied to count the number of pea-crab from Padukere beach

Donax scortum			Donax faba				
Month	Min	Max	Mean±SD	Month	Min	Max	Mean±SD
Feb 09	11.8	64.8	49.70-11.21	May 09	7.6	24.4	12.91-5.42
Mar	22.0	56.8	30.45-7.44	Jun	6.0	24.5	16.95-6.04
Apr	25.2	69.8	54.46-5.02	Jul	6.8	25.7	15.11-5.81
May	25.5	69.4	51.21-8.05	Aug	5.6	24.5	14.32-5.36
Jun	32.8	59.4	53.10-4.07	Sep	9.2	22.3	13.16-1.69
Jul	34.5	62.5	53.63-5.96	Oct	6.8	25.8	13.52-4.12
Aug	25.0	62.0	52.27-6.40	Nov	9.3	18.6	13.87-2.31
Sep	28.4	64.0	51.37-7.17	Dec	10.5	21.9	18.13-1.53
Oct	26.9	62.6	49.67-8.13	Jan 10	9.8	22.3	18.83-1.75
Nov	33.5	64.4	51.78-6.46	Feb	5.5	24.5	16.67-4.92
Dec	35.6	62.6	52.74-4.29	Mar	4.8	22.8	11.06-5.48
Jan 10	33.5	64.8	53.70-4.46	Apr	5.8	23.0	10.42-4.99

The ability to burrow and the spatial scale suggest that competition is not a significant factor among the burrowers on sandy beaches (Branch, 1984). Rather, predation is much more likely to be an important factor than competition (Peterson et al., 2000). Different species of parasites/commensals in Donax spp. from different geographical regions are mentioned in Table 4. Appukuttan and Nair (1980) observed several genera of crabs, Thalamita sp. and Procellana sp. on culture ropes of Perna indica. Pinnotheres sp. was found inside the body of mussel, Perna indica as a commensal. They suggested that Modiolus sp. settlement seems alone to compete for space. In a case, *Pinnotheres* sp. was found in mussels, but no incidence of damage was noticed in them, which is in agreement with the present finding. In *Donax* sp. and *D. faba*, presence of Pinnotheres sp. was observed when the clams reached a size greater than 10 mm. Occurrence of greater numbers of pea-crab

Table 4. Different parasites/commensals found in *Donax* spp. recorded by several authors.

SI. No.	Species (Host)	Species (Parasite/Commensal)	Source
1	Donax sp. Crab-Pinnotheres rathbunae		Schmitt (1973)
2	<i>Donax</i> sp.	Bucephalid larva	Hopkins (1951)
3	<i>Donax</i> sp.	Protozoa- <i>Blastocystis</i> sp.	Pérez-Cordón <i>et al.</i> (2007)
4	<i>Donax</i> sp.	Crab-Pinnotheres barbatus	Silas and Alagarsiwami
5	<i>Donax</i> sp.	Crab-Pinnotheres rouxi	(1965)
6	D. denticulatus	Hydroid-Unidentified hydroid Alga-Unidentified filamentous green alga	Wade (1967)
7	D. gouldii	Trematode-Postmonorchis donacis	Young (1953)
8	D. gouldi	Trematode-Postmonorchis donacis	Love (1991)
9	D. variabilis	Trematode-Bucephalus loeschi, Choanura cercaria, Dichotoma cercaria, Gymnophalline cercaria, Lobatostoma sp., Metacercaria sp., Parvatrema donacis, Dichotoma cercaria	Hopkins (1958)
10	D. variabilis	Trematode-Cercaria pocillator	Holliman (1961)
11	D. variabilis	Trematode- <i>Gymnophallus</i> sp. Alga- <i>Enteromorpha flexuosa</i>	Loesch (1955)
12	D. denticulatus	Trematode- <i>Cercaria caribbea</i> , Protozoa, Unidentified flagellates	Wade (1967)
13	D. rugosus	Crab- <i>Pinnotheres mccainae</i>	Manning and Holthuis (1981)
14	D. striatus	Hydroid-Unidentified hydroid	Wade (1967)
15	D. trunculus	Trematode- <i>Postmonorchis donacis</i> , <i>P. variabilis, P. orthopristis</i>	Carella <i>et al.</i> (2013)
16	D. tumida	Trematode- Gymnophallus sp.	Loesch (1996)
17	D. tumida	Trematode-Cercaria choanura	Hopkins (1958)
18	<i>Donax</i> sp.	Crab- <i>Pinnotheres</i> sp.	Present study (Panambur beach
19	D. faba	Crab- <i>Pinnotheres</i> sp.	Present study (Panambur beach
20	D. scortum	-	Present study (Padukere beach)
21	D. faba	-	Present study (Padukere beach)

in monsoon season inside the shells of wedge clams is due to the breeding period of marine organisms along the southwest coast of India. The proportion of infected individuals by *Bacciger bacciger* on both male and female of *D. trunculus* was studied by Ramón *et al.* (1995). They found that the overall prevalence of infection by *B. bacciger* was 8.4%, increasing with the size to 23% in *D. trunculus* from 35-36 mm in shell length and individuals less than 19 mm long were not infected.

The genus *Donax* are rapid burrowing clams (Ramón et al., 1995; Gasper et al., 1999), whose compressed shape and regular surface make easier burrowing into bottom sediments (Vermeij, 1978). This contribute in avoiding predators and consequently decreases mortality (Zaklan and Ydenberg, 1997). The result of Stenton-Dozey and Brown (1994) revealed an intimate correlation between depth segregation and temperature, where the juveniles are positioned higher in the mid-tide area and exposed to higher temperatures than in the surf area occupied by mature ones (adults). This pattern made by the juveniles is helpful in increasing burrowing speed and protecting from predation and dislodgement. Similarly, the same observation occurred in juveniles of Donax sp., D. faba and D. scortum, which protected them from predators. The predators associated with Donax species reported by various authors are mentioned in Table 5.

The macrobenthos of exposed beaches are highly mobile and lie concealed underneath the sand, both for protection from predators and to avoid desiccation. They are capable of burying remarkably guickly after being washed out of the sediment (McLachlan, 1983). Maximum organic material and wave action may also help to protect from predators (Ansell and Trueman, 1973). In both study sites (Panambur and Padukere), Calidrius minuta, Tringa terek, Corvus splendens and Charadrius mongolus were very common. Balley (1983) suggested that differential tidal migrations might be explained by predation effects on different size groups. His predation hypothesis suggested that juveniles actively migrate upshore to escape predation by fish and other large animals and move back to the swash to escape predation by birds. Alternatively, differences in burrowing rate may lead to size separation, with adult clams more likely to be transported downshore in the swash zone as they cannot burrow fast enough to maintain position, specifically in cold water (McLachlan and Young, 1982; Donn, 1990).

In the interrelation between hydroid and *Donax variabilis*, the hydroid defended donacid against a common predator, *Trachinotus carolinus* (Manning and Lindquist, 2003). Against crabs, *Ocypode quadrata* and *Arenaeus cribrarius*, however, the hydroid offered no protection for its host and instead facilitated predation. Most species are preyed upon by fish, birds and mammals (Penchaszadeh and Olivier, 1975; Peterson,

Table 5. Various predators associated with Donax spp. reported by several authors.

SI. No.	Prey	Predator	Source
1	Donax sp.	Crab-Pinnotheres barbatus	Schmitt (1973)
2	D. cuneatus	Crabs-Ocypode ceratophthalma	Wong (1989)
3	D. deltoides	Gastropod-Polinices incei	Morton (2008)
4	D. denticulatus	Crab-Arenaeus cribrarius, Callinectes exasperates, Ocypode albicans, Gastropod-Terebra cinerea Bird-Crocethia alba Mammal-Pig	Wade (1967)
5	D. faba	Crab- <i>Ocypode ceratophthalmus</i> Birds- <i>Crocethia alba</i>	Smith (1975)
6	D. faba	Gastropod-Polinices tumidus	Ansell and Morton (1987)
7	D. faba	Crab- <i>Scylla serrata, Portunus</i> <i>pelagicus</i>	Patterson and Samuel (2005)
8	D. gouldi	Fish- <i>Emzbiotoca</i> <i>jacksoni,Micrometrus</i> sp.	Young (1953)
9	D. gouldi	Bird-Gulls Fish-Rays, corvina, surf perches	Coe (1955)
10	D. gouldi	Fish-Rays, Spotfin croakers, Surfperches, Sea gulls	Love (1991)
11	D. hanleyanus	Crab-Ocypode quadrata	Veloso et al. (2006)
12	D. hanleyanus	Gastropod- <i>Olivancillaria vesica</i> auriculari Bird-Hemipodus olivieri	Herrmann (2008)
13	D. incarnatus	Fish-Chelonodon patoca, Sphaeroides oblongus, Lagocephalus lunaris, Lagocephalus inermis	Ghosh <i>et al</i> . (2005)
14	<i>D. navicila</i> (=D. <i>californicus</i>)	Echinoderm- <i>Luidia foliata</i>	Phillips (1970)
15	D. parvula (=D. fossoi)	Crab-Arenaeus cribrarius, Ocypode quadrata, Ovalipes ocellatus Fish-Menidia menidia, Trachinotus carolinus	Leber (1982b)
16	D. pulchellus	Crab-Ghost crab Bird-Wading bird	Akita <i>et al</i> . (2014)
17	D. semistriatus	Crab-Portumnus latipes, Liocarcinus vernalis, Atelecyclus undecimdentatus	Salas <i>et al</i> . (2001)
18	D. semigranosus	Crab-Ocypode ceratophthalma	Wong (1989)
19	D. serra	Crab-Ocypode punctatus	Du Preez (1981)
20	D. serra	Birds- <i>Haematopus moquini,Larus dominicanus</i>	Wade (1991)
21	D. serra	Bird-Larus dominicanus	Laudien (2002)
22	D. sordidus	Crab-Ocypode punctatus	Du Preez (1981)
23	D. striatus	Gastropod-Naticamarochiensis	Beasley et al. (2005
24	D. trunculus	Crab- <i>Atelecyclus</i> undecimdentatus, Portumnus latipes, Liocarcinus vernalis	Salas <i>et al</i> . (2001)
25	D. variabilis	Fish- <i>Menidia menidia, Menticirrhus americanus, Paralichthys</i> sp., Trachinotus carolinus, Crab-Ocypode quadrata, Arenaeus cribrarius Bird-Crocethia alba	Leber (1982a)
26	D. variabilis	Crab-Arenaeus cribrarius, Ocypode quadrata, Ovalipes ocellatus Fish-Menidia menidia, Trachinotus carolinus	
27	D. variabilis	Fish- <i>Trachinotus carolinus</i> Crab- <i>Arenaeus cribrarius, Ocypode</i> quadrata	Manning and Lindquist (2003)
28	D. variabilis	Fish-Trachinotus carolinus	Dixon and Lankford (2011)

29	D. variabilis	Fish-Trachinotus carolinus	Horton and Lankford (2011)
30	D. variabilis	Fish- <i>Menticirrus littoralis,</i> <i>Menticirrus littoralis</i>	Ryan and Lankford (2011)
31	D. variabilis	Ocypode quadrata	Wolcott (1978)
32	D. venustus	Crab-Atelecyclus undecimdentatus, Portumnus latipes, Liocarcinus vernalis	Salas <i>et al</i> . (2001)
33	D. vittatus	Crab-Atelecyclus undecimdentatus, Portumnus latipes, Liocarcinus vernalis	Salas <i>et al</i> . (2001)
34	D. vittatus	Crab- <i>Liocarcinus holsatus,</i> <i>Carcinus maenas</i>	Ansell (1992)
35	D. vittatus	Fish- <i>Gadus morhua</i>	Burrows and Gibson (1994)
36	D. vittatus	Fish- <i>Gadus morhua</i>	Burrows <i>et al.</i> (1994a)
37	D. vittatus	Fish- <i>Gadus morhua</i>	Burrows <i>et al.</i> (1994b)
38	D. vittatus	Crab-Portumnus latipes, Liocarcinus vernalis, Atelecyclus undecimdentatus, Carcinus maenas	Salas <i>et al.</i> (2001)
39	D. sordidus	Crab-Ovalipes punctatus	Du Preez (1981)
40	<i>Donax</i> sp.	Crab- <i>Ocypode ceratophthalmus</i> Bird- <i>Corvus splendens, Tringa</i> terek, Calidrius minuta, Charadrius mongolus Mammal-Humans	Present study (Panambur beach)
41	D. faba	Crab-Ocypode ceratophthalmus Bird-Corvus splendens, Tringa terek, Calidrius minuta, Charadrius mongolus Mammal-Humans	Present study (Panambur beach)
42	D. scortum	Crab-Ocypode ceratophthalmus Bird-Corvus splendens, Tringa terek, Calidrius minuta, Charadrius mongolus Mammal-Humans	Present study (Padukere beach)
43	D. faba	Crab-Ocypode ceratophthalmus Bird-Corvus splendens, Tringa terek, Calidrius minuta, Charadrius mongolus Mammal-Humans	Present study (Padukere beach)

1979; Salas *et al.*, 2001). Table 5 shows various prey-predator associations reported by several researchers. In some case, the main invertebrate predators are gastropods and crabs. The putunid, *Ovalipes punctatus* is a predator of *D. sordidus* and *D. serra* on Eastern Cape beaches of South Africa. Du Preez (1981) studied predation of *Donax* and *Bullia* by this species. Different species of gastropods are also major predators, as seen from Table 5. Phillips (1970) found that of 10 individuals of *Luidia foliata* (echinoderm) collected from intertidal zones, 9 contained *D. navicula*, the total of *Donax* ingested being 51. Ansell (1983) stated that tidal migrations help clams to maintain a position in the environment that minimizes predation risk and their feeding rates.

Smith (1975) studied predation by *Ocypode ceratophthalmus* in East Africa. He reported that this crab selected different colour morphs of *Donax faba* differentially under certain conditions. Further, he stated that selection was found to be stabilizing at high densities and apostatic at low densities. Many *Donax* species show similar polymorphism in habitat to that of *D. faba*

(Nolte, 1954; Macnae and Kalk, 1962) which is in agreement with the present study. Therefore, *O. ceratophthalmus* might have selected different colour morphs of *D. faba* differentially at both the sites as Smith (1975) stated about colour polymorphism provides crypsis for juveniles, and in adults provides visual predators (*Ocypode*) with intraspecific choice.

Acknowledgments

The author is thankful to the authorities of Mangalore University, Karnataka, India for providing facilities during research work. The research work was supported by BSR-UGC Meritorious Fellowship (UGC No. 4-1/2008 (BSR) from the University Grant Commission, New Delhi, India.

References

- Akita, L. G., J. Laudien and A. K. Armah. 2014. *Donax pulchellus* and *Donax rogosus* on sandy beaches, Ghana. Lambert Academic Publishing, Saarbrücken, 141 pp. Ansell, A. D. 1983. The biology of the genus *Donax*. In: A. McLachlan and E. Eramus
- (Eds.) Sandy beaches as ecosystems. The Hague, Junk, p. 607-635.
- Ansell, A. D. and B. Morton. 1987. Alternative predation tactics of a tropical naticid gastropod. J. Exp. Mar. Biol. Ecol., 111: 109-119.
- Ansell, A. D. 1992. Age-related changes in predation impact on the bivalve *Donax vittatus* on Scottish beaches. In: 11th International Malacological Congress (Abstract). University of Siena, Siena, p 141-142.
- Ansell, A. D. and E. R. Trueman. 1973. The energy cost of migration of the bivalve Donax on the tropical sandy beach. Mar. Behav. Physiol., 2: 21-32
- Ansell, A. D., R. Harvery and C. P. Günther. 1999. Recovery from siphon damage in Donax vittatus (Da Coas) (Bivalvia: Donacidae). J. Mollus. Stud., 65:223-232.
- Appukuttan, K. K. and T. P. Nair. 1980. Fishery and biology of the brown mussel, *Perna indica* Kuriakose and Nair. CMFRI Bull., 29: 5-9.
- Ansell, A. D. and A. Trevallion. 1973. The energy cost of migration of the bivalve Donax on tropical sandy beaches. Mar. Beehav. Ecol., 4: 21-23.
- Balley, R. 1983. Intertidal zonation on sandy beaches on the west coast of South Africa. Cah. Biol. Mar. 24: 85-103.
- Beasley, C. R., C. M. Fernandes, C. P. Gomes, B. A. Brito, S. M. L. dos Santos and C. H. Tagliaro. 2005. Molluscan diversity and abundance among coastal habitats of northern Brazil. *Ecotropica*, 11: 9-20.
- Berner, L. 1952. Biologic de *Pinnotheres pisum* Penn. (Decapode, Brachyoure). *B. Soc. Zool. Fr.*, 77: 344-349.
- Branch, G. M. 1984. Competition between marine organisms: Ecological and evolutionary implications. *Oceanogr. Mar. Biol.*, 22: 4290-593.
- Burrows, M. T. and R. N. Gibson. 1994a. The effect of food, predation risk and endogenous rynthmicity on the behavior of juvenile plaice, *Pleuronectes platessa* L. *Anim. Behav.*, 50: 41-52.
- Burrows, M. T., R. N. Gibson and A. Maclean. 1994b. Effect of endogenous rynthyms and light conditions on foraging and predator-avoidance in juvenile plaice. J. Fish Biol., 5: 171-180.
- Carella, F., J. Culurgioni, S. Aceto, G. Fichi, T. Pretto, D. Luise, A. Gustinelli and G. De Vico. 2013. *Postmonorchis* sp. inq. (Digenea: Monorchiidae) metacercariae infecting natural beds of wedge clam *Donax trunculus* in Italy. *Dis. Aquat.Organ.*, 106: 163-172.
- Coe, W. R. 1955. Ecology of the bean clam Donax gouldi on the coast of southern California. Ecology, 36: 512-514.
- Comps, M. and R. Raimbault. 1978. Infection rikettisienne de la gland digestive de Donax trunculus Linn. Sci. Pech., 281: 11-12.
- de Montaudouin, X., H. Bazairi and K. A. Milk. 2014. Gonzalez P. Bacciger bacciger (Trematoda: Fellodistomidae) infection effects on wedge clam Donax trunculus condition. Dis. Aquat.Organ., 111: 259-267.
- der Veer, H. W. V., R. J. Feller, A. Weber and J. I. J. Witte. 1998. Importance of predation by crustaceans upon bivalve spat in the intertidal zone of the Dutch Wadden Sea as revealed by immunological assays of gut contents. J. Exp. Biol. Ecol., 231: 139-157.
- De Vlas, J. 1985. Secondary production by siphon regeneration in a tidal flat population of *Macoma balthica*. *Neth. J. Sea Res.*, 19: 147-164.
- Dharmaraj, S., K. Shanmugasundaram and C. P. Suja. 2005. Observations on the exploitation of clams in Tuticorin. *Mar. Fish. Infor. Ser. Tech. Exten. Ser.*, 184: 10-12.
- Dixon, R. and T. E. Lankford. 2011. Effects of prey size on the foraging behavior and dietary preference of juvenile Florida pompano, *Trachinotus carolinus*. The 6th

© Marine Biological Association of India

Annual UNCW Undergraduate Research and Creativity, Randall Library's Sherman Hayes Gallery.

- Donn, T. E. J. 1990. Zonation patterns of *Donax serra* in two log-spiral bays in the Eastern Cape, South Africa. *Mar. Ecol. Prog. Ser.*, 35: 217-222.
- Du Preez, H. H. 1981. The biology of three spot swimming crab, Ovalipes punstatus (de Haan) (Brachyura: Potunidae) with reference to feeding. PhD thesis. Port Elizabeth: Univresity of Port Elizabeth.
- FAO (Food and Agriculture Organization). 1998. FAO species identification guide for fishery purposes, The living marine resources of the Western Central Pacific, Volume 1. Seaweeds, corals, bivalves and gastropods. Food and Agriculture Organization of the United Nations, Rome, 686 pp.
- Gasper, M. B., R. Ferreira and C. C. Monteiro. 1999. Growth and reproductive cycle of *Donax trunculus* L. (Mollusca: Bivalvia), off Faro, southern Portugal. *Fish. Res.*, 41: 30-316.
- Ghosh, S., A. K. Hazra, S. Banerjee and B. Mukherjee. 2005. Ecological monitoring for ascertaining the bio-safety of liver lipids from some Indian marine puffer fishes. *Fish. Res.*, 71: 29-37.
- Herrmann, M. 2008. Population dynamics of the Argentinean surf clams *Donax hanleyanus* and Mesodesma mactroides from open-Atlantic beaches off Argentina. Ph D. thesis, Bremen, University of Bremen.
- Hopkins, S. H. 1951. Studies on larval marine bucephalids. J. Parasit., 37: 13-14.
- Hopkins, S. H. 1958. Trematode parasites of *Donax variabilis* at Mustang Island, Texas. *Pub. Ins. Mar. Sci. Univ. Texas*, 5: 301-311.
- Holliman, R. B. 1961. Larval trematodes from Apalachee Bay area, Florida, with a checklist of known marine cercariae arranged in a key to their superfamilies. *Tulane Stud. Zoo.*, 9: 2-74.
- Horton, A. and T. Lankford. 2011. Long-term effects of beach nourishment on the feeding success and nursery function of juvenile *Triaconotus carolinus* (florida pompano). The 6th Annual UNCW Undergraduate Research and Creativity, Randall Library's Sherman Hayes Gallery.
- Johnson, P. T. 1968. Population crashes in the bean clam, *Donax gouldi*, and their significance to the study of mass mortality on other marine invertebrates. *J. Invertebr. Patho.*, 12: 349-358.
- Korringa, P. 1950. De aanval van de parasite Mytilicola intestinalis op de Zeeuwose mosselcultuur. Visserij-Nieuws, 3: 7.
- Lauckner, G. 1983. Diseases of Mollusca. Bivalvia. In: O. Kinne (Ed.), Diseases of marine animals, Vol 11. Biologische Anstalt Helgoland, Hamburg, p 477-961.
- Laudien, J. 2002. Population dynamics and ecology of the surf clam *Donax serra* (Bivalvia, Donacidae) inhabiting beaches of the Benguela upwelling system. PhD. thesis. Alfred Wegener Institute for Polar and Marine Research. Bremerhaven.
- Leber, K. M. 1982a. Bivalves (Tellinacea: Donacidae) on a north Carolina beach: contrasting population size structures and tidal migrations. *Mar. Ecol. Prog. Ser.*, 7: 297-301.
- Leber, K. M. 1982b. Seasonality of macroinvertebrates on a temperate, high wave energy sandy beach. Bull. Mar. Sci., 32: 86-98.
- Loesch, H. C. 1955. Studies on the ecology of two species of *Donax* on Mustang Islands, Texas. Pub. Inst. Mar. Sci., 4: 201-227.
- Love, R. M. 1991. Probably more than you want know about the fishes of the Pacific coast. Really Big Press, Santa Barbara, 672 pp.
- Macnae, W. and M. Kalk. 1962. The fauna and flora of the sand flats at Inhaca island, Mozambique. J. Anim. Ecol., 31: 93-128.
- Manning, B. R. and L. B. Holthuis.1981. West African brachyuran crabs (Crustacea: Decapoda). Smithsonian Institution Press, Washington, 379 pp.
- Manning, L. M. and N. Lindquist. 2003. Helpful habitant or pernicious passenger: interactions between an infaunal bivalve, an epifaunal hydroid and three potential predators. *Oecologia*, 134: 415-422.
- McLachlan, A. and N. Young. 1982. Effects of low temperature on the borrowing rates of four beach molluscs. J. Exp. Mar. Biol. Ecol., 65: 275-284.
- McLachlan, A. 1983. Sandy beach ecology-a review. In: A. McLachlan and T. Erasmus(Eds.) Sandy beaches as ecosystems. The Hague, DRW Junk, p. 321-380.
- Meyer, P. F. and H. Mann. 1950. Beiträge zur epidemiologie und physiologie des parsitischen copepoden Mytilicola instestinalis. Arch. Fischereiwiss., 2: 120-134.
- Morton, B. 2008. Biology of the awash-riding moon snail (*Polinices incel*) Gastropoda: Naticidae) predating the Pipi, *Donax deltoides* (Bivalvia: Donacidae), on waveexposed sandy beaches of North Stradbroke Island, Queenland, Australia. *Mem. Queensl. Mus.*, 54: 303-322.
- Moment, G. 1962. Reflexive selection: a possible answer to an old puzzle. Science, 136: 262-263.
- Nakaoka, M. 1996. Size-dependent survivorship of the bivalve Yoldia notabilis (Yokoyama, 1920): the effect of crab predation. J. Shellfish Res., 13: 355-362.
- Nolte, D. J. 1954. Polymorphic colouration in *Donax*, Caryologia 6 Suppl. Atti IX Inter. Cong. Gen., 889-890.
- Orton, J. H. 1921. The mode of feeding and sex phenomena in the pea-crab (*Pinnotheres pisum*). *Nature*, 106: 533-534.
- Palombi, A. 1934. Bacciger bacciger (Rud.) trematode digenetico: fam. Steringophoridae Odhner. Anatomia, sistematica e biologia. Pubbl. Staz. Zool. Napoli, 13: 438-478.
 Patterson, J. and V. D. Samuel. 2005. Participatory approach of fisherwomen in crab

fattening for alternate income generation in Tuticorin, southeast coast of India. *Asian Fish. Sci.*, 18: 153-159.

- Pelseneer, P. 1896. Un trématode produisant la castration parasltaire chez Donax trunculus. Bull. Sci. France Belgique., 6: 357-363.
- Penchaszadeh, P. E. and S. R. Olivier. 1975. Ecología de una población de 'berberecho' (*Donax hanleyanus*) en Villa Gesell, Argentina. *Malacologia*, 15: 133-146.
- Pérez-Cordón, G., M. J. Rosales, M. del Mar Gavira, R. A. Val-dez, F. Vargas and O, Córdova. 2007. Finding of *Blastocystis* sp. in bivalves of the genus *Donax. Rev. Peru. Biol.*, 14: 301-302.
- Peterson, C. H. 1979. Predation, competitive exclusion, and diversity in the soft sediment benthic communities of estuaries and lagoons. In: R. J. Livingston (Ed.) Ecological processes in marine systems. Plenum Press, New York, 233-264.
- Peterson, C. H., D. H. M. Hickerson and G. G. Johnson. 2000. Short-term consequences of nourishment and bulldozing on the dominant large invertebrates of a sandy beach. J. Coastal Res., 16: 368-378.
- Phillips, T. 1970. Notes on predation of the asteroid genus *Luidia* on *Donax navicula* at Playa Almejas, Baja California del Norte, Maxico. *Tabulata*, 3 :16-18.
- Prema, D., N. K. Sanil, P. S. Sivaprasad and K. K. Valsala. 2009. Assessment of heavy metals, pesticides and parasites in the green mussel, *Perna viridis* along northern Kerala. *E-Publication-CMFRI*, p 1-8.
- Ramadan, R. A. M. and A. M. Ahmad. 2010. Infestation of *Donax trunculus* (Bivalvia, Donacidae) from Mediterranean Sea at Port Said coastal zone with *Bacciger bacciger* (Trematoda, Fellodistomidae) and the role of the parasite in castration of the host. *Afri. J. Biol. Sci.*, 6: 83-94.
- Ramón, M., P. Abelló and C. A. Richardson. 1995. Populations structure and growth of Donax trunculus (Bivalvia: Donacidae). Mar. Biol., 121: 665-671.
- Ryan, L. and T. Lankford. 2011. The food habits of juvenile Florida pompano (*Trachinotus carolinus*) and Gulf Kingfish (*Menticirrhus littoralis*) at Wrightsville beach, north Carolina: effects of beach renourishment and development. The 6th Annual UNCW Undergraduate Research and Creativity, Randall Library's Sherman Hayes Gallery.
- Salas, C., C. Tirado and M. E. Manjón-Cabeza. 2001. Sublethal foot-predation on Donacidae (Mollusca: Bivalvia). J. Sea Res., 46: 43-56.
- Sandoz, M. and S. H. Hopkins. 1947. Early life-history of the oyster crab, *Pinnotheres ostreum* (Say). *Biol. Bull.*, 93: 250-258.
- Sathiyaselem, S. and K. R. Rao. 2014. Waterbirds of EGREE. EGREE Foundation, Kakinada.
- Schmitt, W. L. 1973. Orthotheres rathbunae Schmitt, new name. In: W. L. Schmitt, J. C. McCain and E. S. Davidson (Eds.) Crustaceorum catalogus. Decapoda I. Brachyura I. Fam. Pinnotheridae.W. Junk BV, Den Haaq, 27 pp.
- Sethuramalingam, S. and S. A. Khan. 1991. Brachyuran crabs of Parangipettai coast.

Centre of Advanced study in Marine Biology, Annamalai University, Parangipettai, 193 pp.

- Silas, E. G. and K. Alagarswami, 1965. On an instance of parasitisation by the pea-crab (*Pinnotheres* sp.) on the backwater clam [*Meretrix casta* (Chemnitz)] from India, with a review of the work on the systematics, ecology biology and ethology of pea crabs of the genus *Pinnotheres* Latreille. *Proc. Symp. Crustacea*, Part III, Marine Biological Association of India, Mandapam, p 1163-1227.
- Singh, Y. T. 2013. *Ecology* of the genus *Donax* (Family: donacidae) from Karnataka coast. Ph D thesis. Mangalore University: Mangalore .
- Smith, D. A. S. 1975. Polymorphism and selective predation in *Donax faba* Gmelin (Bivalvia: Tellinacea). J. Exp. Mar. Biol. Ecol., 17: 205-219.
- Stanley, S. M. 1970. Relation of shell form to life habits of the Bivalvia (Mollusca). The Geological Society of America, Colorado, 296 pp.
- Stenton-Dozey, J. M. É. and A. C Brown. 1994. Exposure of the sandy-beach bivalve Donax serra Röding to a heated and chlorinated effluent: 1. Effect of temperature on burrowing and survival. J. Shellfish Res., 13: 443-449.
- Strauber, L.A. 1945. *Pinnotheres ostreum*, parasite on the American oyster, Ostrea (Gryphaea) virginica. *Biol. Bull.*, 88: 269-291.
- Tinbergen, L. 1960. The natural control of insects on pinewoods. I. Factors influencing the intensity of predation by songbirds. *Arch. Neerl. Zool.*, 13: 265-343.
- Trevallion, A., R. C. Edwards, and J. H. Steel. 1970. Dynamics of a benthic bivalve. In: J. H. Steele (Ed.) Marine food chains. University of California, Berkeley, p 285-295.
- Veloso, V. G., E. S. Silva, C. H. S. Caetano and R. S. Cardoso. 2006. Comparison between the macrofauna of urbanized and protected beaches in Rio de Janeiro State, Brazil. *Biol. Conserv.*, 127: 510-515.
- Vermeij, G. J. 1978. Biogeography and adaptation. Patterns of marine life, Harvard University Press, Harvard, 332 pp.
- Wade, B. A. 1967. Studies on the biology of the West Indian beach clam, *Donax denticulatus* Linne. 1. Ecology. *Bull. Mar. Sci.*, 17: 149-174.
- Wade, B. A. 1991. The size selection of clams by African black oystercatchers and kelp gulls. *Ecology*, 72: 513-522.
- Wolcott, T. G. 1978. Ecological role of ghost crabs, Ocypode quadrata on an ocean beach: Scavenger or Predators? J. Exp. Mar. Biol. Ecol., 31: 67-82.
- Wong, E. C. K. W. 1989. The ecology of exposed sandy beaches in Hong Kong with particular reference to *Donax semigranosus* and *D. cuneatus* (Bivalvia: Donacidae). MSc thesis.University of Hong Kong, Hong Kong.
- Young, R. T. 1953. Postmonorchis donacis, a new species of monorchid trematode from the Pacific coast, and its life history. J. Wash. Acad. Sci., 43: 88-93.
- Zaklan, S. D. and R. Ydenberg. 1997. The body size-burial depth in the infaunal clam Myaarenaria. J. Exp. Mar. Biol. Ecol., 215: 1-17.